FUTRUS® C-SERIES HEALTHCARE CASEWORK

AWARD-WINNING CASEWORK SYSTEM FEATURING INTERIOR & EXTERIOR SURFACES MADE FROM CORIAN® SOLID SURFACE.





100% Corian® surfaces

MODEL C-SERIES

Specification Sheet Division 12 FF&E

- Patented structural construction
- Bleach cleanable
- Seamless & nonporous
- Resists scratching, staining, chipping & impacts
- Adaptable design
- Doors, drawers & case built with Corian® solid surface
- GREENGUARD® Certified to resist mold, virus & bacteria growth
- Available in all Corian® colors

Color	Code	Description
	GW	Glacier White
	CW	Cameo White
	BI	Bisque
	BN	Bone
	VY	Silver Gray
	NL	Vanilla

Color tiles are for reference only* See full Corian® color choices at Futrus.com

- · GREENGUARD certified to resist the growth of viruses, bacteria & mold
- GREENGUARD Gold low VOC emissions
- Contributes to LEED certification credits
- Class 1 (Class A) fire rated



FUTRUS® C-SERIES HEALTHCARE CASEWORK

AWARD-WINNING CASEWORK SYSTEM FEATURING INTERIOR & EXTERIOR SURFACES MADE FROM CORIAN® SOLID SURFACE.

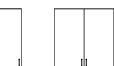




MODEL C-SERIES

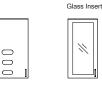
Specification Sheet Division 12 FF&E

WALL CABINET









STANDARD SIZES

18", 24", 32", 36", 42", 48" WIDTH:

DEPTH: 11", 14", 18"

18", 24", 32", 36", 42", 48" HEIGHT:

MODEL: C-WALL

(Any width over 24" will require 2 doors | Includes 2 adjustable shelves)

BASE CABINET











STANDARD SIZES

18", 24", 32", 36", 42", 48" WIDTH:

21", 24" DEPTH:

28", 32", 36" HEIGHT:

MODEL: C-BASE

(Any width over 24" will require 2 doors | Includes 1 adjustable shelf)









MODEL: C-DRAWER BASE

MODEL: C-BIN

(Pull out drawer for standard 13 gallon trash bin)





MODEL: C-SINK BASE

(Any width over 24" will require 2 doors | Includes 1 adjustable shelf)

TALL CABINET











STANDARD SIZES

WIDTH: 18", 24", 36", 48"

DEPTH: 21 / 22", 24 / 25"

60", 72", 84", 96" HEIGHT:

(Any width over 24" will require 2 doors | Includes 4 adjustable shelves & 1 center fixed shelf)

futrus.com info@futrus.com 1.877.FUTRUS1 [388.7871]

FUTRUS® C-SERIES HEALTHCARE CASEWORK

AWARD-WINNING CASEWORK SYSTEM FEATURING INTERIOR & EXTERIOR SURFACES MADE FROM CORIAN® SOLID SURFACE.



designed with



MODEL C-SERIES

Specification Sheet Division 12 FF&E

FUTRUS® DOOR STYLES




Standard Profile 132



Standard Square Profile



Glass Insert 140



Ventiliation Cutout Profile



Cove Edge Profile

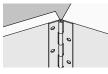


Infection Control Profile

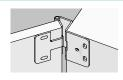
FUTRUS® DOOR HINGE OPTIONS



Full Overlay Euro Hinge (Standard)



Piano Hinge Piano



316 SS Institutional Hinge 316IH

FUTRUS® DOOR PULL OPTIONS



4" C-Pull (Standard) C-Pull

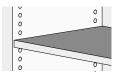


Integrated Pull Int-Pull

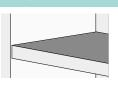


Tab Pull Tab-Pull

FUTRUS® SHELVING STYLE

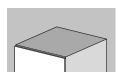


Adjustable Shelves (Standard) Adj



Fixed Shelves Fixed

FUTRUS® CABINET TOP







Sloped Top Sloped

OPTIONAL UPGRADES

Code	Description	
PPE	PPE Door Cutouts*	
LD	Locking Doors	
ST	Sloped Top	
UL	Under Cabinet Lighting	
ZC	Z-Clip Hanging Wall Mount	
PM	Platform Mount	

^{*}Not available with glass doors

TECHNICAL INFORMATION

- · All dimensions are nominal
- Futrus[®] 5-year limited warranty
- Corian® 10-year material warranty

RECOMMENDED SPECIFICATION

The Futrus C-Series Healthcare Casework, Model C-SERIES. C-Series casework to be made of Corian® solid surface. Casework to be GREENGUARD certified to resist the growth of viruses, bacteria & mold; GREENGUARD Gold low VOC emissions; Contribute to LEED certification credits; Class 1 (Class A) fire rated.

MODEL SPECIFICATION

Put "X" if not applicable

C- Model Name_Corian Color_Width_Depth_Height_Drawer Qty_Door Style_Hinge Style_Door Pull_Shelving_Shelf Qty_Optional Upgrade1_Optional Upgrade 2)

futrus.com info@futrus.com 1.877.FUTRUS1 [388.7871]

Futrus LTD All Rights Reserved Copying or distribution of this design, in whole or in part, is strictly prohibited